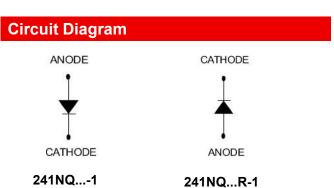






# 241NQ035(R)-1/241NQ040(R)-1/241NQ045(R)-1 SCHOTTKY RECTIFIER





The top side is terminal, the bottom side is base plate.

## Features

- 175℃ T<sub>J</sub> operation
- Unique high power, Half-Pak module
- Replaces three parallel DO-5' S
- Easier to mount and lower profile than DO-5' S
- High purity, high temperature epoxy encapsulation for enhanced mechanical strength and moisture resistance
- Very low forward voltage drop
- High frequency operation
- Guard ring for enhanced ruggedness and long term reliability
- Base plate: Nickel plated; Terminals: Nickel plated
- This is a Pb Free Device
- All SMC parts are traceable to the wafer lot
- Additional testing can be offered upon request

## Applications

- Switching power supply
- Converters
- Free-Wheeling diodes
- Reverse battery protection

# Maximum Ratings(limiting values, at 25 °C unless otherwise specified)

Characteristics	Symbol	Condition		Max.	Units
Peak Repetitive Reverse Voltage	V <sub>RRM</sub>	-	35	241NQ035(R)-1	
Working Peak Reverse Voltage	V <sub>RWM</sub>		40	241NQ040(R)-1	V
DC Blocking Voltage	VR		45	241NQ045(R)-1	
Average Forward Current	I <sub>F(AV)</sub>	50% duty cycle @Tc =96°C, rectangular wave form		240	А
Peak One Cycle Non-Repetitive Surge Current	I <sub>FSM</sub>	8.3 ms, half Sine pulse		4140	А
Non-Repetitive Avalanche Energy	E <sub>AS</sub>	TJ=25℃,I <sub>AS</sub> =48A,L=0.28 mH	324		mJ
Repetitive Avalanche Current	lar	Current decaying linearly to zero in 1 $\mu$ sec Frequency limited by T <sub>J</sub> max. V <sub>A</sub> =1.5×V <sub>R</sub> typical	48		A

• China - Germany - Korea - Singapore - United States •

http://www.smc-diodes.com - sales@ smc-diodes.com •





RoHS 🗭

# **Electrical Characteristics:**

Characteristics	Symbol	Condition	Тур.	Max.	Units
Forward Voltage Drop*	V <sub>F1</sub>	@ 240A, Pulse, TJ = 25 °C @ 480A, Pulse, TJ = 25 °C	0.65 0.80	0.69 0.82	V
	V <sub>F2</sub>	@ 240A, Pulse, T <sub>J</sub> = 125 °C @ 480A, Pulse, T <sub>J</sub> = 125 °C	0.60 0.71	0.65 0.75	V
Reverse Current*	I <sub>R1</sub>	$@V_R = rated V_R T_J = 25 \circ C$	0.07	20	mA
	I <sub>R2</sub>	$@V_R = rated V_R T_J = 125 °C$	20	180	mA
Junction Capacitance	Ст	@V <sub>R</sub> = 5V, T <sub>C</sub> = 25 °C f <sub>SIG</sub> = 1MHz	8640	10300	pF
Voltage Rate of Change	dv/dt	-	-	10,000	V/μs

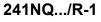
\* Pulse width < 300  $\mu s, \ duty \ cycle < 2\%$ 

# **Thermal-Mechanical Specifications:**

Characteristics	Symbol	Condition	Specification		Units
Junction Temperature	TJ	-	-55 to	+175	°C
Storage Temperature	T <sub>stg</sub>	-	-55 to	+175	۵°
Typical Thermal Resistance Junction to Case	$R_{ ext{ heta}JC}$	DC operation	0.2	:5	°C/W
Typical Thermal Resistance, case to Heat Sink	$R_{ hetacs}$	Mounting surface, smooth and greased	0.0	7	°C/W
Mounting Torque	т	Non-lubricated threads	Mounting Torque	23(min) 29(max)	Kalom
Mounting Torque	Тм	Non-lubricated threads	Terminal Torque	35(min) 46(max)	Kg-cm
Approximate Weight	wt	-	36		g
Case Style	PRM1-1				

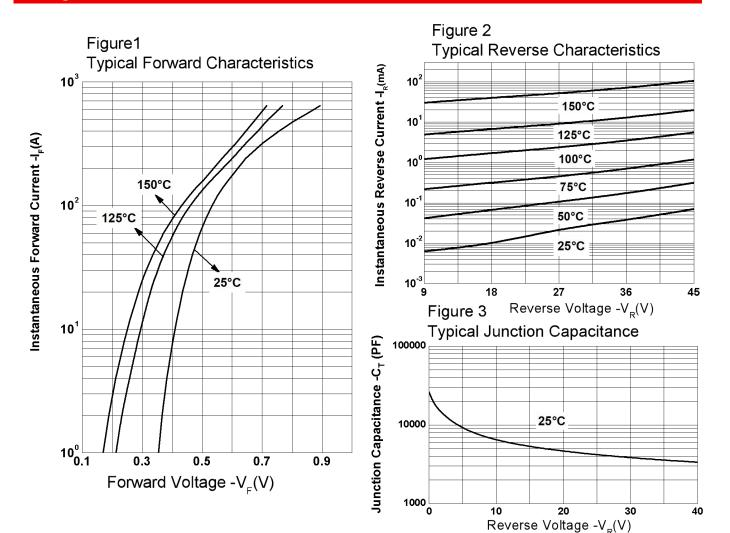
• http://www.smc-diodes.com - sales@ smc-diodes.com •







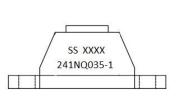
## **Ratings and Characteristics Curves**



## **Ordering Information**

Device Package		Shipping	
241NQ1	PRM1-1(Pb-Free)	27pcs/ box	

# **Marking Diagram**



Where XXXX is YYWW

1st row SS	YYWW
2nd row 24	1NQ035-1
SS	= SS
YY	= Year
WW	= Week

Cautions: Molding resin Epoxy resin UL:94V-0

- China Germany Korea Singapore United States •
- http://www.smc-diodes.com sales@ smc-diodes.com •

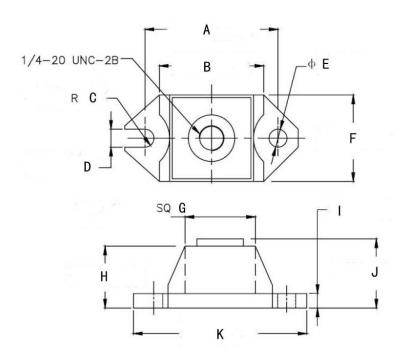


# 241NQ.../R-1

## Technical Data Data Sheet N1203, Rev. A



# Mechanical Dimensions PRM1-1 (Inches/Millimeters)



SYMBOL	Millimeters		Inches	
	Min.	Max.	Min.	Max.
Α	29.35	30.95	1.155	1.219
В	24.77	26.04	0.975	1.026
С	1.79	2.19	0.070	0.087
D	3.73	4.24	0.146	0.167
E	3.73	4.24	0.146	0.167
F	18.42	19.69	0.725	0.775
G	18.55	19.55	0.730	0.770
н	13.59	14.47	0.535	70.500
I	3.05	3.90	0.120	0.154
J	14.87	15.87	0.585	0.625
к	38.61	39.62	1.520	1.560

China - Germany - Korea - Singapore - United States 
 Market - Market - Singapore - United States -

• http://www.smc-diodes.com - sales@ smc-diodes.com •







#### DISCLAIMER:

1- The information given herein, including the specifications and dimensions, is subject to change without prior notice to improve product characteristics. Before ordering, purchasers are advised to contact the SMC Diode Solutions sales department for the latest version of the datasheet(s).

2- In cases where extremely high reliability is required (such as use in nuclear power control, aerospace and aviation, traffic equipment, medical equipment, and safety equipment), safety should be ensured by using semiconductor devices that feature assured safety or by means of users' fail-safe precautions or other arrangement.

3- In no event shall SMC Diode Solutions be liable for any damages that may result from an accident or any other cause during operation of the user's units according to the datasheet(s). SMC Diode Solution assumes no responsibility for any intellectual property claims or any other problems that may result from applications of information, products or circuits described in the datasheets.
4- In no event shall SMC Diode Solutions be liable for any failure in a semiconductor device or any secondary damage resulting from use at a value exceeding the absolute maximum rating.

5- No license is granted by the datasheet(s) under any patents or other rights of any third party or SMC Diode Solutions.
 6- The datasheet(s) may not be reproduced or duplicated, in any form, in whole or part, without the expressed written permission of SMC Diode Solutions.

7- The products (technologies) described in the datasheet(s) are not to be provided to any party whose purpose in their application will hinder maintenance of international peace and safety nor are they to be applied to that purpose by their direct purchasers or any third party. When exporting these products (technologies), the necessary procedures are to be taken in accordance with related laws and regulations..

http://www.smc-diodes.com - sales@ smc-diodes.com •